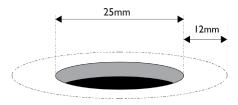
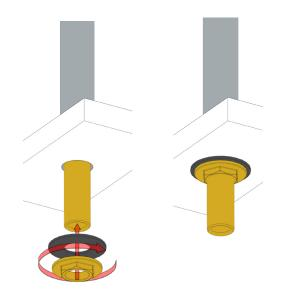


Using a hole saw, drill a neat hole 25mm in diameter through the hob bench. Ensure 12mm clearance around hole.

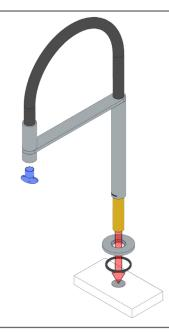


3 Slide Rubber Washer over Threaded Tail, then screw Locknut into place.

Tighten Firmly.

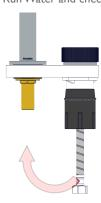


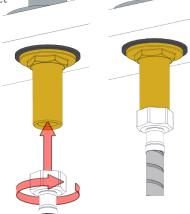
2 Slide Dress Plate and O-Ring onto Threaded Tail. Then slide Outlet Body through 25mm benchtop hole.



If purchased with Axia Hob Mixer.
Connect Plain Hose from Hob
Mixer and tighten firmly to Outlet
Threaded Tail.

Run Water and check for leaks







recommended working pressure

150-500KPa

water temperature 75 degrees

NOTE:

 If the pressure exceeds or is likely to exceed 550kpa, an approved pressure limiting device must be installed.

- Flush out all pipe work prior to installation. - If the water temperature exceeds 75°C, an approv
- If the water temperature exceeds 75°C, an approved tempering valve must be fitted.
- Installation should comply with Australian standard AS3500.1 or relevant local authority requirements.
- Showers may not be suitable for use within:

 Gravity-fed water systems
- Some instantaneous hot water systems; or

Pressure supply less than 150kPa;
NOTE:The 500kPa maximum water supply pressure does not apply to fire service outlets.

Failure to comply with the above may void all warranties.

WARRANTY:

Please refer to the full warranty statement enclosed with the product before installing.

MAINTENANCE AND CARE:

- Chrome plated surfaces should be cleaned with mild liquid detergent or soap and water.
- Do not use cream cleaners or citrus based cleaning products, as they are abrasive.
- Use of unsuitable cleaning agents may damage the surface. Any damage caused in this way will not be covered by warranty.

DISCLAIMER:

While we aim to ensure the specifications shown are correct at the time of printing, we reserve the right to make modifications without prior notice. Always use the physical product measurements for mark-ups and roughing-in as the line drawing shown may differ from the actual product over time.

*All measurements are shown in millimeters.